

Corporate Presentation

July 2020

www.geelyauto.com.hk



Sales Performance

Jan-Jun 2020

Overall: Domestic: Exports: NEEV: 530,446 units -19% YoY 510,873 units -17% YoY 19,573 units -49% YoY 29,214 units -45% YoY



197,030 units -23% YoY

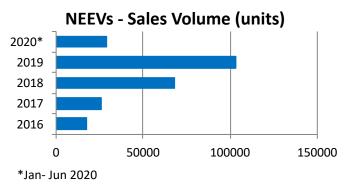
<u>SUVs*</u> 324,061 units -15% YoY

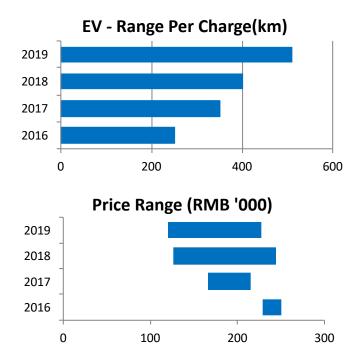
<u>MPV</u> 9,355 units

*Jan- May, Geely sold the most SUVs in Chinese market. Data from CPCA.



New Energy and Electrified Vehicles

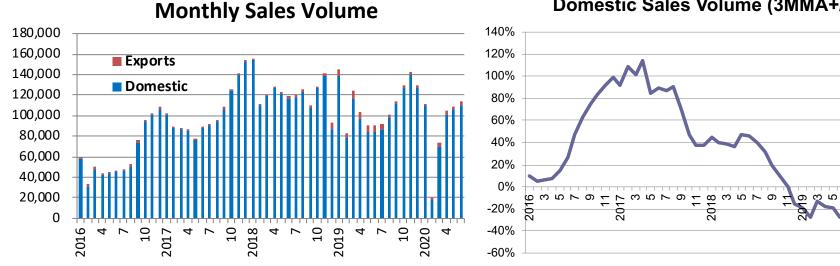




New NEEV models



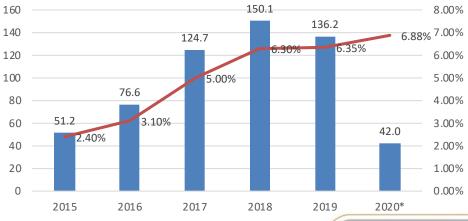
Sales Performance



Domestic Sales Volume (3MMA+/-%)

Annual Sales Vol & Market Share



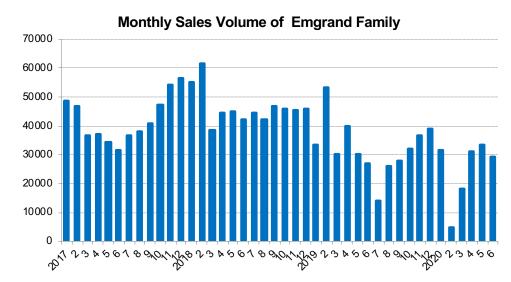


*End to first 5 months 2020

2020 \sim **New Emgrand Family**

 Emgrand, Emgrand EV, Emgrand GS, Emgrand Gse, Emgrand GL, Emgrand GL PHEV

- A total of 150,251(-22% YOY) unit sales volume in Jan - Jun 2020
- Emgrand remains one of the best selling sedan models in China(Rank #7 in 1Q20)







Boyue & Borui





Monthly Sales Volume of Bo Series

Boyue & Borui

- Over 20,000 unit of monthly average sales volume during 2020Q2
- Boyue is one of the most selling SUV model in China & Malaysia.

SUV Total Sales Volume Ranking				
	2019	2020H1		
China	#3	#3		
Malaysia	#1	#1		

Xingyue

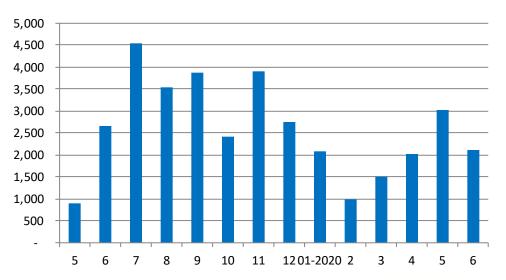




*The first CMA-based Vehicle of Geely Brand

Powertrain:	1.5TD+7DCT 1.5TD+EV Motor+7DCT
	2.0T+8AT
Dimension:	4605/1878/1643
Wheelbase:	2700
Power:	130kw/175kw/192kw
Max. Torque:	255//350/400 N.m/rpm
MSRP:	RMB 135,800-216,800

Monthly Sales Volume of Xingyue

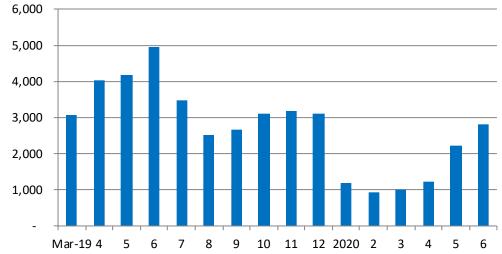


Jiaji



Powertrain:	1.5TD+48VBSG+7DCT
	1.5TD+EV Motor+7DCT
	1.8TD+6AT
Dimension:	4706/1909/1690
Wheelbase:	2805
Power:	130kw/135kw
Max. Torque:	255/300 N.m/rpm
MSRP:	RMB 99,800-192,800

Monthly Sales Volume of Jiaji



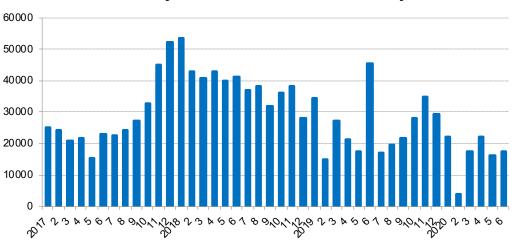


*2+3+2, 2+2+3, 2+2+2 three seating options

Vision Family

Monthly Sales Volume of Vision Family

- Vision Family(Vision, Vision X6, Vision X3, Vision S1) recorded a total of 99,508 (-38% YOY)unit sales volume in Jan - Jun 2020
- Accounted for 19% of total sales
 Volume in Jan Jun 2020





Binrui & Binyue

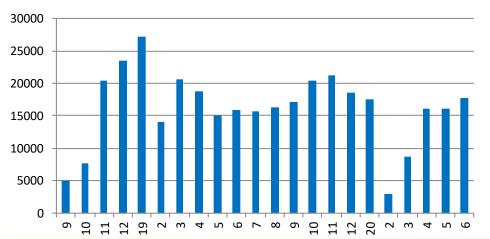


Engine:	1.4T, 1.0T
Transmissions:	6DCT,CVT,6AT,6MT
Dimension:	4680/1785/1460
Wheelbase: Power:	2670
Max. Torque:	98kw/5200rpm (1.4T)
	215/2000-4000
	N.m/rpm (1.4T)
MSRP:	RMB79,800-110,800



Engine:	1.5T, 1.0T
Transmissions:	7DCT, 6MT
Dimension:	4330/1800/1609
Wheelbase: Power:	2600
Max. Torque:	130kw/5500rpm (1.5T)
-	255/1500-4000
	N.m/rpm (1.5T)
MSRP:	RMB78,800-118,800

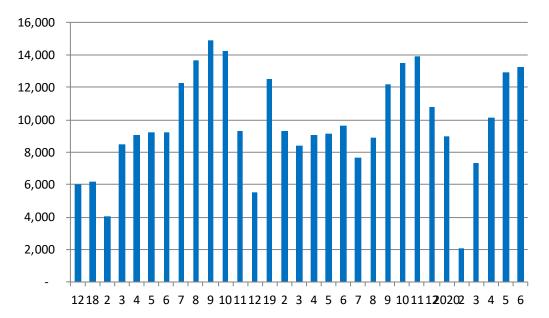
Monthly Sales Volume of "Bin" Series





LYNK & CO

Monthly Sales Volume of LYNK & CO













LYNK & CO

- JV with 5:3:2 shareholding structure between the company, Volvo Car and the Zhejiang Geely Holding Group
- Supplement current market coverage by Geely (mass) and Volvo brands (premium), targeting at global high-end market segment
- 284 dealers in China until 2019
- 2020 in Europe

GEELY

 Lynk & Co recorded 54,763 unit sales volume in Jan – Jun 2020(-2% YoY).





New Products 2020

"Geely" brand:

GEELY

- "Haoyue" Full size SUV model
- "Icon" compact SUV model
- A compact sedan model
- "NEEV" versions for major existing models

"Geometry" brand:

 "Geometry C" A brand new electrified SUV model

"Lynk&Co" brand:

 Two brand new compact and sporty SUV models



Environmental, Social & Governance ("ESG")

 Continued to be a constituent of the "Hang Seng Corporate Sustainability Benchmark Index" in 2019 - 2020

GEELY

- Received an MSCI ESG Rating of AA
- ESG report published in April 2020
- Actively participated in international ESG evaluations, e.g. DJSI
- Reduction of general mandate to issue shares from 20% to 10% was duly passed in AGM in May 2020



Hang Seng Corporate Sustainability Index Series Member 2019-2020



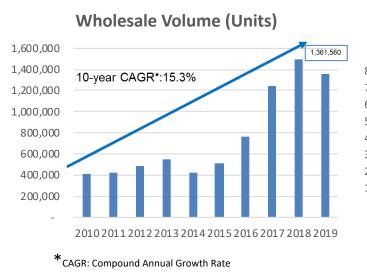
Environmental, Social & Governance ("ESG") -(Continued)

 Sales volume of NEEVs 29,214 units in Jan – Jun 2020

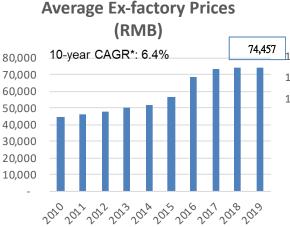
- NEEVs contributed to 5.5% of total sales volume in Jan – Jun 2020
- 68% existing products offer NEEV versions
- For newest models like Jiaji, Xingyue & Icon, NEEVs accounted for about 53% of their total sales volume in Jan – Jun 2020



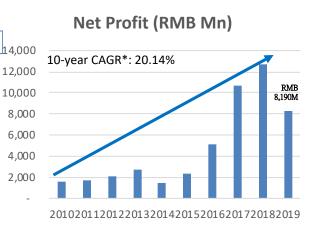
Financial Performance



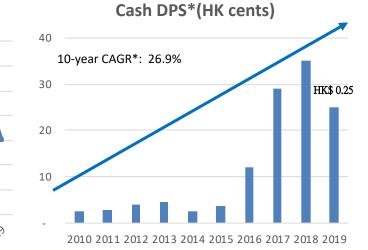
GEELY



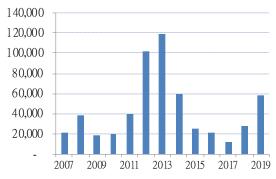
* Average Ex-factory Prices excluding Lynk&Co







Export Sales Volume (units)



Auto Finance Joint Venture



- Registered capital RMB 4 Billion
- Commenced operation in Sep 2015
- Wholesales financing solutions to dealers
- Retail financing solutions to endcustomers
- Focusing on Tier-1 & -2 cities
 initially
- Supporting Geely, Lynk & Co and Volvo Car brands
- Progressively covering the whole China market
- 2019 net profit RMB 509.1M

Strategy

Products:	 Platform and modular architecture; Focus on powertrain technology; In-house international design capabilities; Joint product architecture with Volvo Car; Focus on EV, PHEV & MHEV to speed up new energy product offerings; Strategic alliance to upgrade technologies
Services:	 More than 969 Geely dealers ,163 Geometry dealers and 284 LYNK & CO dealers in China; 17 sales agents, 327 sales and service outlets in 17 oversea countries; Vehicle finance JV with BNP Paribas Personal Finance
Branding:	 "Geely" brand for mass market; "Lynk&Co" brand for upper market; "Geometry " brand for BEV market



Geely Automobile in Figures

Year started:	1998
Total workforce:	43,000 (on Dec. 31 th , 2019)
Manufacturing facilities:	11 plants in China + 1 JV plant in Belarus
Products:	17 major models under 4 platforms & 2 modular architecture
Distribution network:	More than 969 Geely dealers ,163 Geometry dealers and 284 LYNK & CO dealers in China
2019 Sales Volume:	1,361,560 units
2019 Revenues:	US\$12.40 billion
Market Capitalization:	US\$20.50 billion (on Jul 6th, 2020)

Important Notice

GEELY

The information contained herein is meant for presentation purposes only and may not be used and relied upon by any other party. It is not to be taken in substitution for the exercise of judgement. You shall be solely responsible for making your own independent investigation of the merits of the discussions mentioned in this presentation. Geely Automobile Holdings Limited does not make any representations, warranty or guarantee as to the accuracy, completeness or correctness of the contents contained herein. The reproduction and/or dissemination of the contents herein is prohibited without our prior approval. Geely Automobile Holdings Limited and its officers, directors and employees accept no liability whatsoever for any direct or consequential loss howsoever arising from any use of this presentation or further communication given in relation to this presentation or its contents or otherwise arising in connection therewith.

Note: Sources of all data contained in this presentation are from Geely Automobile Holdings Ltd., except specified otherwise.